## **♂** Astute

# **PORTFOLIO MANAGERS' VIEWS**



12 July 2022

#### **MALAYSIA & REGIONAL**

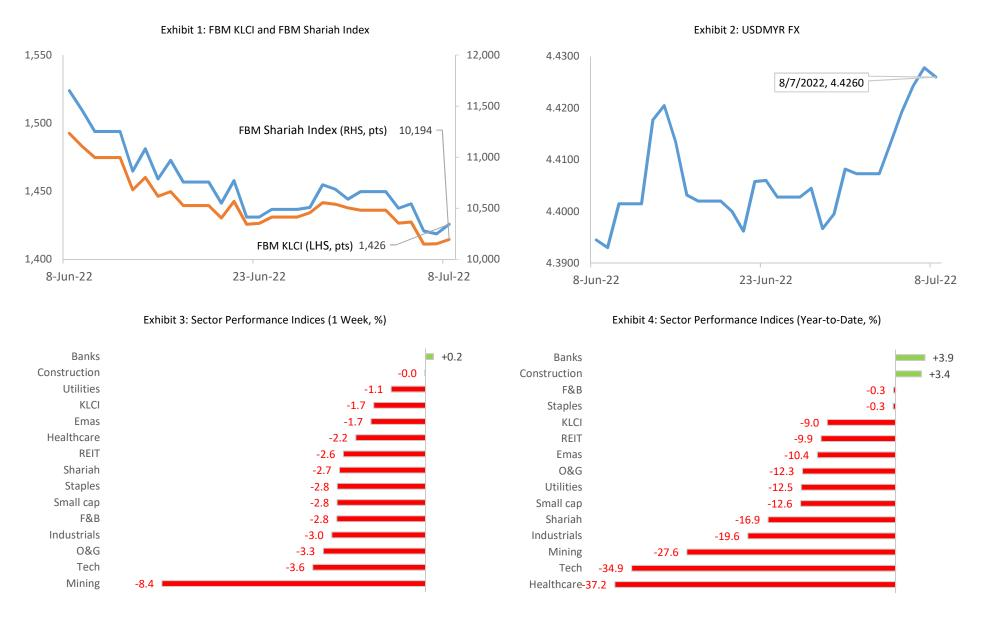
#### THE WEEK IN REVIEW (4-8 July 2022) & OUR MANAGERS' VIEWS

- **1. Tech**: Global chipmakers such as Micron, AMD and TSMC guided for a lower-than-expected revenue outlook as demand from customers weaken. Based on the global semiconductor sales index, we noted sales have stagnated since Nov 2021 and YoY growth is starting to revert downwards. We reiterate our underweight call on the tech sector as it is expected to slowdown on the back of weaker demand from high inflation, higher interest rates and growing economic uncertainties.
- **2. Crude oil**: Brent oil price has fallen from its peak of US\$128/bbl in June to US\$100/bbl due to recession fears and OPEC's target to return to normal production. Regional brokers forecast oil price to hit US\$65/bbl for 2022 based on a recession scenario, but we view that OPEC will fail to raise production significantly because of under-investments in infrastructure. Near-term support comes after Russia ordered a 30-day stoppage of the CPC Terminal which exports 30mil barrels/month of Kazakh crude due to violation of oil spill prevention plan. Thus, we expect oil prices to trade over US\$100/bbl as supply-side constraints remain.
- **3. Crude palm oil (CPO)**: A local broker highlighted that Indonesia's palm oil inventory may increase by 39% from April's 6.1mil tons to 8.5mil tons in June due to May's export ban. To reduce the excess inventory, Indonesia lifted bans on export and considered lowering the export levy. Although this development weighed on CPO prices recently, we remain positive on Malaysia upstream planters as we believe that Indonesia will clear the excess inventory by 2H22 and the average of CPO price for the second half of the year 2022 will stay elevated in the range of RM4,500-5,000/t (the 2H21 average was RM4,800/t), and deliver a calender year 2022 average of RM5,000-5,500/t.

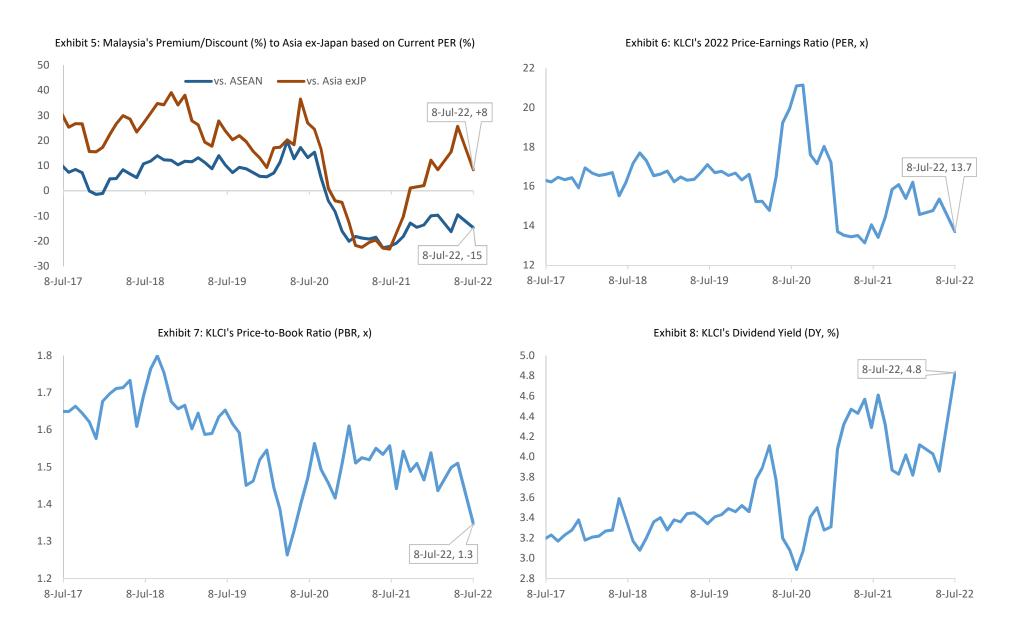
# MALAYSIA & REGIONAL (cont'd)

- **4. Interest rates**: Bank Negara Malaysia (BNM) raised Overnight Policy Rate (OPR) by 25bps to 2.25% on 6 July 2022. We expect further rate hikes by the end of 2022 as BNM manages the Ringgit's depreciation against the US Dollar, foreign fund outflows and imported inflation. We are positive on banks as the net interest margin expansion from OPR hikes are positive for topline from hereon.
- **5. Funds Flow**: Up to 8 July, a local broker reported foreign investors were net sellers, but the weekly net sell value fell by 62%, from RM320mil to RM121mil. For five consecutive weeks when foreigners sold, local institutions were net buyers. We believe that local institutions were bottom-fishing whereas foreign outflows are drying up. On a sectoral basis, the industrial products and services, technology and transportation sectors saw the highest net outflows. Financial services, healthcare and plantation saw the highest net inflows. It appeared that funds moved into banks (beneficiaries of higher OPR hike) but were less sanguine on industrials (lower demand and higher costs pressures). We have exposure in, and remain positive on banks.
- **5. Valuations**: KLCI's valuations are now very attractive and we have a positive market stance. Based on last week's closing levels, the market is trading at one-year forward price-earnings ratio (PER) of 13.7x for year 2022. This is minus 1.5 standard deviation below its 5 years average of 16.5x. The market's price-to-book ratio (PBR) ratio of 1.35x is now below its 5-year average of 1.55x) and prospective dividend yield of of 4.8% (above the 5 years' average of 3.6%) are also supportive of the stock market. Malaysia's 8% premium against the MSCI Asia ex-Japan has also narrowed considerably after it peaked at the 40% premium (excluding the pandemic period in 2020 and 2021), making the local bourse more attractive that before.

#### **MALAYSIA**



### **MALAYSIA**

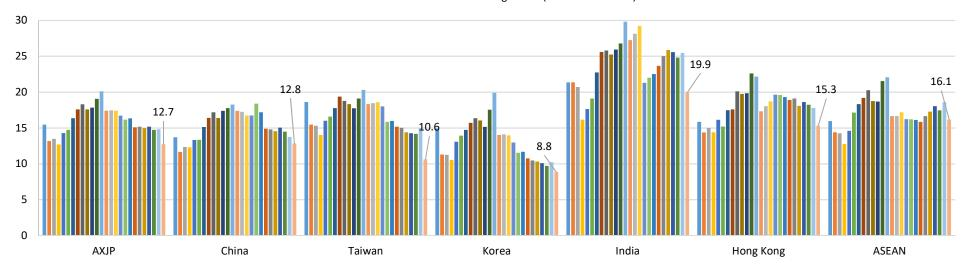


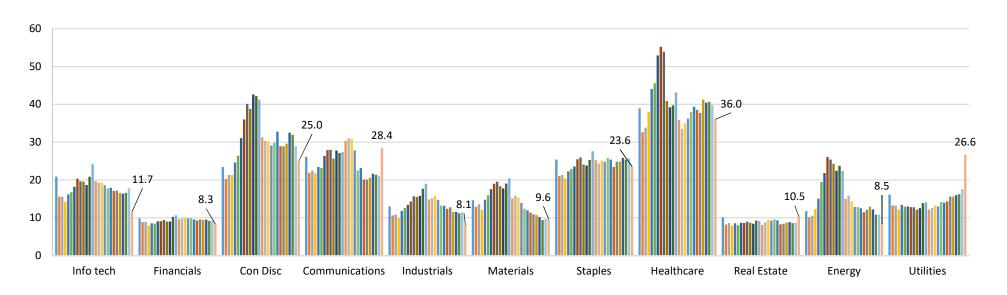
#### **REGIONAL**



## **REGIONAL**

Exhibit 5: Year 2022 Price-Earnings Ratio (Dec 2019-Current)





### **FOREIGN NET FLOWS**



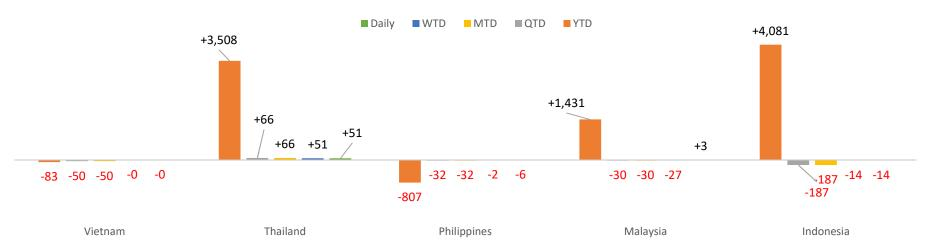
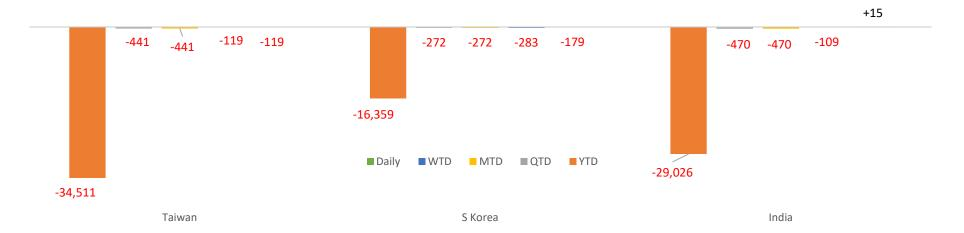


Exhibit 7: Selected North Asian Equity Markets (Net USD mil)



#### **DISCLAIMER**

This document is prepared for general circulation and for information purposes only and under no circumstances should it be considered or intended as an offer to sell or a solicitation of an offer to buy the securities referred to herein. Investors should note that values of such securities, if any, may fluctuate and that each security's price or value may rise or fall. Opinions or recommendations contained herein are in form of technical ratings and fundamental ratings. Fundamental ratings include various financial data from the income statement, balance sheet, and cash flow statement items such as sales, profit, all important ratios, cash flows, working capital, cash conversion cycle and etc. over the past quarters and years. Technical ratings may differ from fundamental ratings as technical valuations apply different methodologies and are purely based on price and volume-related information extracted from the relevant jurisdiction's stock exchange in the equity analysis. Accordingly, investors' returns may be less than the original sum invested. Past performance is not indicative of future performance. This document is not intended to provide personal investment advice and does not take into account the specific investment objectives, the financial situation and the particular needs of persons who may receive or read this document. Investors should therefore seek financial, legal and other advice regarding the appropriateness of investing in any securities or the investment strategies discussed or recommended in this document. The information contained herein has been obtained from sources believed to be reliable but such sources have not been independently verified by Astute Fund Management Berhad ("AFMB") (formerly known as Apex Investment Services Berhad) and consequently no representation is made as to the accuracy or completeness of this document by AFMB and it should not be relied upon as such. Accordingly, AFMB and its officers, directors, associates, connected parties and/or employees (collectively, "Representatives") shall not be liable for any direct, indirect or consequential losses or damages that may arise from the use or reliance of this document. Any information, opinions or recommendations contained herein are subject to change at any time, without prior notice. This document may contain forward-looking statements which are often but not always identified by the use of words such as "anticipate", "believe", "estimate", intend", "plan", "expect", "forecast", "predict" and "project" and statements that an event or result "may", "will", "can", "should", "could " or "might" occur or be achieved and other similar expressions. Such forward-looking statements are based on assumptions made and information currently available to us and are subject to certain risks and uncertainties that could cause the actual results to differ materially from those expressed in any forward-looking statements. Readers are cautioned not to place undue relevance on these forward looking statements. AFMB expressly disclaims any obligation to update or revise any such forward-looking statements to reflect new information, events or circumstances after the date of this publication or to reflect the occurrence of unanticipated events. AFMB and its officers, directors and employees, including persons involved in the preparation or issuance of this document, may, to the extent permitted by law, from time to time participate or invest in financing transactions with the issuer(s) of the securities mentioned in this document, perform services for or solicit business from such issuers, and/or have a position or holding, or other material interest or effect transactions, in such securities or options thereon, or other investments related thereto. In addition, it may make markets in the securities mentioned in the material presented in this document. One or more directors, officers and/or employees of AFMB may be a director of the issuers of the securities mentioned in this document to the extent permitted by law. This document is prepared for the use of AFMB clients, consultants or Representatives and may not be reproduced, altered in any way, transmitted to, copied or distributed to any other party in whole or in part in any form or manner without the prior express written consent of AFMB. AFMB and its Representatives accepts no liability whatsoever for the actions of third parties in this respect. This document is not directed to or intended for distribution to or use by any person or entity who is a citizen or resident of or located in any locality, state, country or other jurisdiction where such distribution, publication, availability or use would be contrary to law or regulation. This document is for distribution only under such circumstances as may be permitted by applicable law. The securities described herein may not be eligible for sale in all jurisdictions or to certain categories of investors. Without prejudice to the foregoing, the reader is to note that additional disclaimers. warnings or qualifications may apply based on geographical location of the person or entity receiving this document.

This document has not been reviewed by the Securities Commission Malaysia ("SC"), Federation of Investment Managers Malaysia ("FIMM") and Employees Provident Fund ("EPF"). The SC, FIMM and EPF are not liable for this document and are not in any way associated with this document. The SC, FIMM and EPF are not responsible for the contents herein and do not make any representation on the accuracy or completeness of this document, either in whole or in part.

Data, charts and news sources are derived from Bloomberg. Portfolio Managers' Views are from Astute Fund Management Berhad.